CUBEN

Folding Arm Awning



CUBEN

The premium folding arm awning that combines European design and technology to provide exemplary performance and durability.

Suitable for residential and commercial settings with easy, streamline installation options. Smart operation is also available.

Fully closing cassette protects the awnings' working parts and fabric from the harsh Australian climate.

The Multiflex 4-cable high-quality aluminium arm system combines with high-strength drop-forged cast parts ensures a greater flexibility to wind gusts and a overall strong wind rating.

A wide selection of premium acrylic canvas and frame powdercoating options available.

Available in a variety of widths, projections and installation angles.



	Cuben
Open Awning Dimensions	
Minimum Width	2460 mm
Maximum Width	6000 mm
Minimum Projection	1500 mm
Maximum Projection	3500 mm
Installation Angle	5 - 40 degrees
Closed Awning Dimensions	
Side Width	154 mm
Side Height	212 mm



Compact Closed Cassette



4 Cable Arm System



Crank Handle or Motor Operation



Easy Wall and Roof Mounting Options

Fabric and Frame Colour Options



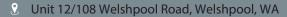
Over 200 Fabric Colours and Patterns Available

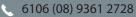


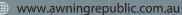
Over 100 Frame Colours Available

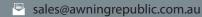








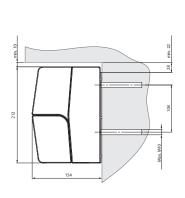


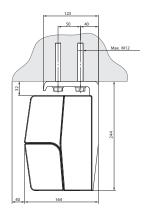


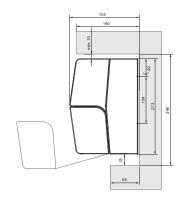


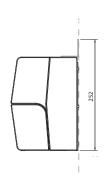
CUBEN

Awning Mounting Situations









Face Fix

Top Fix

Partially Recessed

Wall Gap Angle Dimensions









